
Celebrate NATIONAL UNICORN DAY with activities from your friends at Random House Kids!



lockwise from top left: Uni the Unicorn Art © 2024 by Brigette Barrager. Teeny Weeny Unicorn Art © 2024 Shawn Harris Unicorn Academy Art © 2024 Lucy Truman. There's A Unicorn in Your Book Art © 2024 Tom Fletcher.



Unicorn Academy Art © 2024 Lucy Truman.



Make a Magnificent Wish!

A unicorn's horn has the power to heal and grant wishes. Connect the dots to form the unicorn's horn and ears. Be sure to color the unicorn's horn with your favorite color and write down your wish at the bottom of the page so the unicorn can grant it!







I wish . . . _





Answer Key:





Uni the Unicorn and Bear Cub's Maze

Help Uni the Unicorn find the bear cub's cave! Guide him through the winter maze to reunite with Mother Bear and where spring is waiting on the other side!

START



Uni the Unicorn Art © 2024 by Brigette Barrag

FINISH

#NationalUnicornDay #UnicornBooks

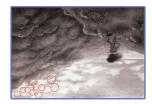






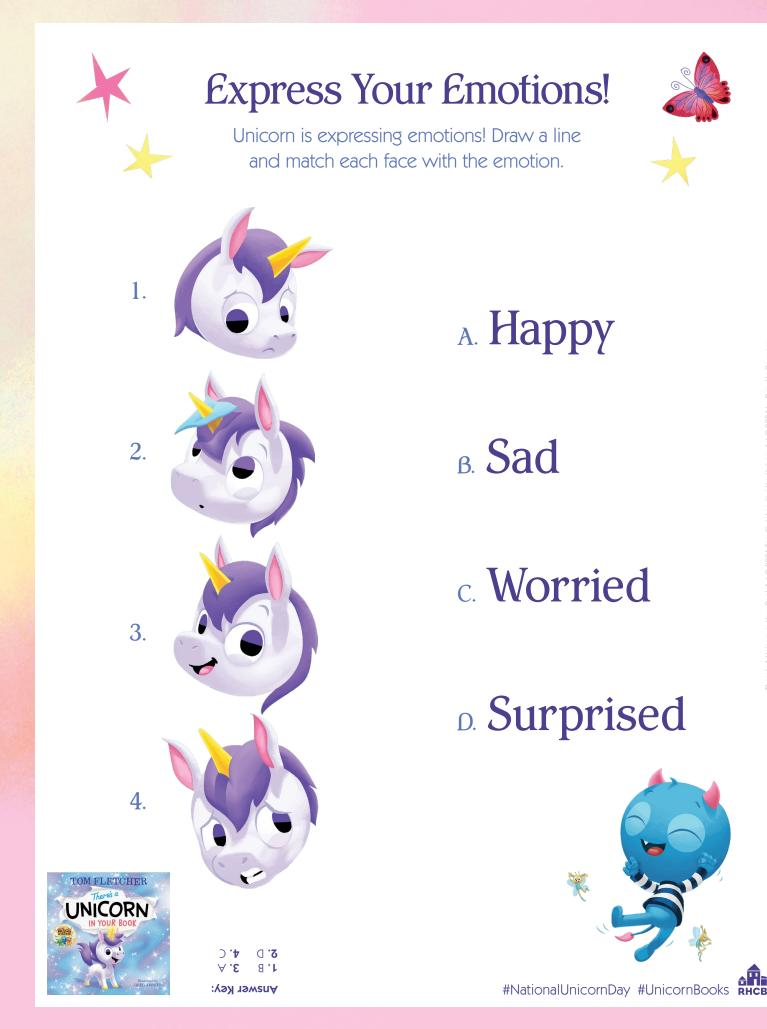




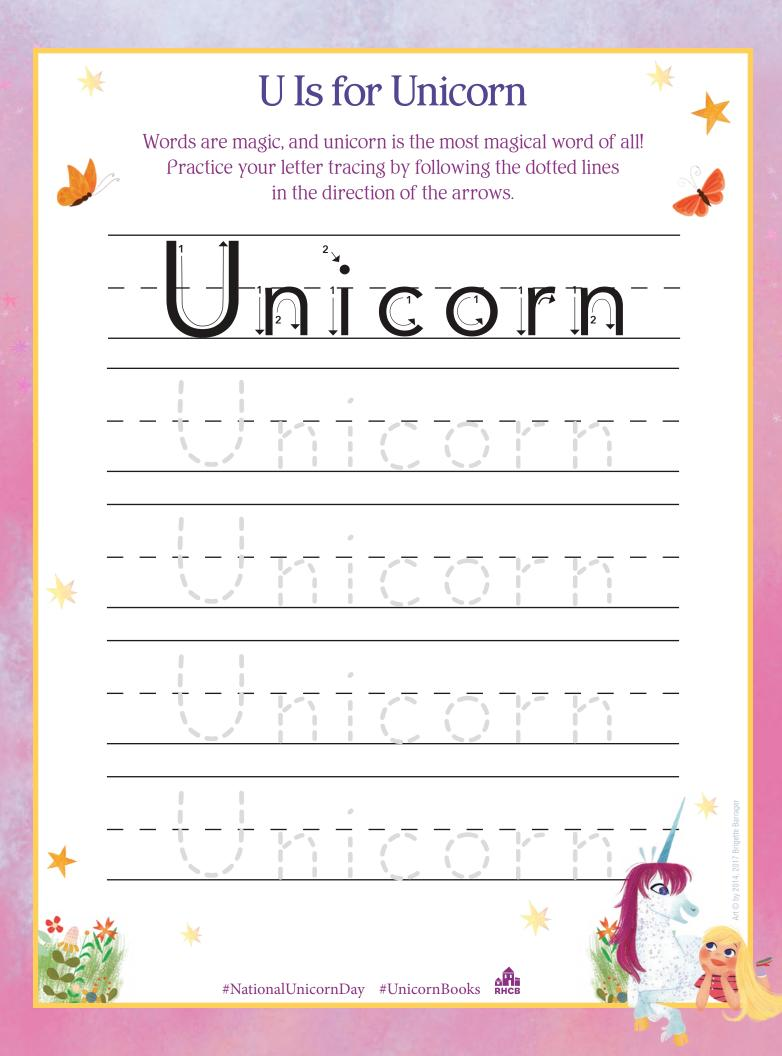


Answer Key:

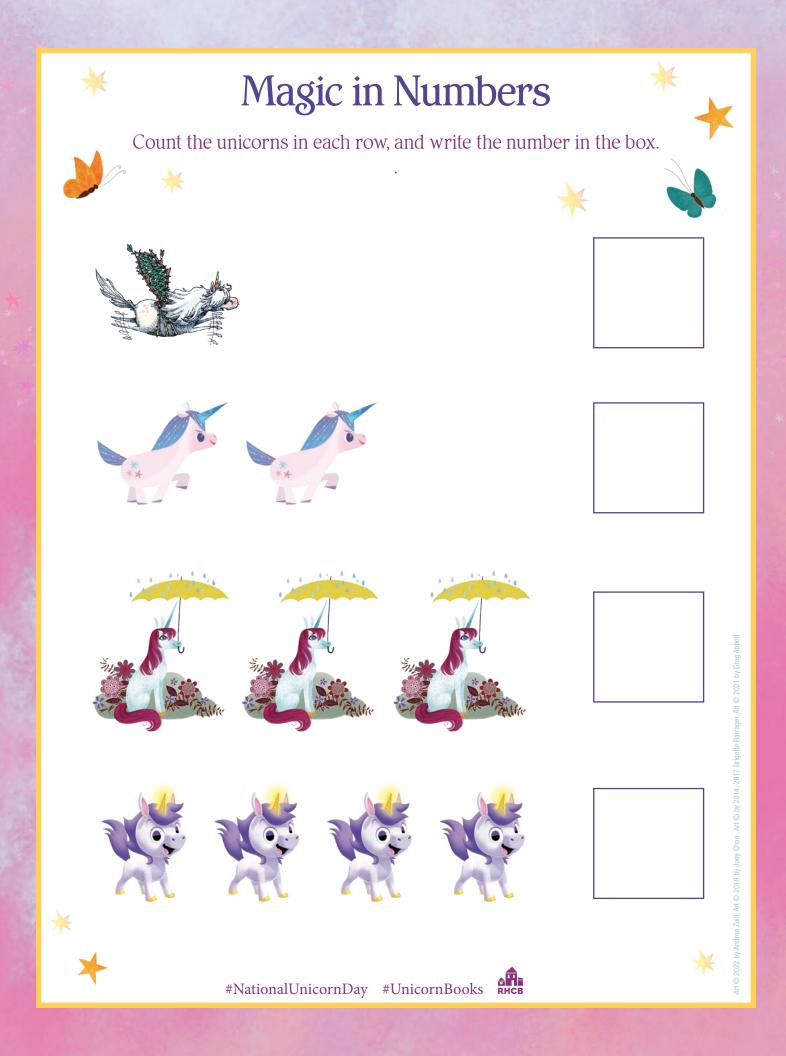














Unicorn Puzzle

Cut along the lines to create a puzzle. Mix up the pieces. Can you put them back together?.








UNICORN FRIENDSHIP CARD!

Unicorns believe in the power of friendship, which can help someone when they're feeling blue! If you have a friend who is worried, cut along the solid lines, then fold on the dotted lines to make them a card.



#BelieveInUnicorns #NationalUnicornDay



opyright © 2021 by Tom Fletcher; Illustrations by Greg Abb

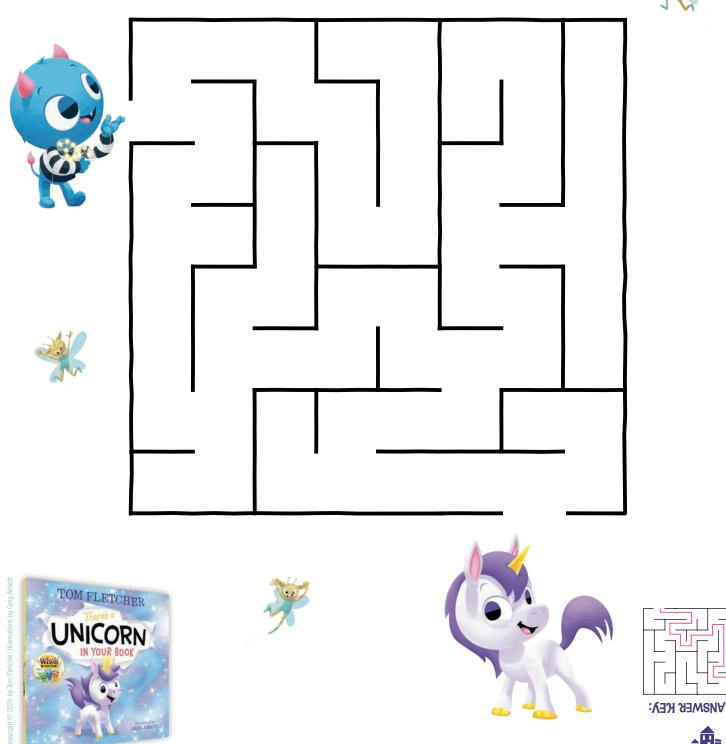
Kit in the second secon

TOM FLETCHER

UNICORN

UNICORN PARTY!

Monster has decorations for Unicorn's party, but he needs your help to get them there! Guide him through the maze.



#BelieveInUnicorns #NationalUnicornDay

RHCF

UNICORN SEARCH!

Uni and their best friend have been on many adventures together. Find and circle words they have encountered on their journey!




Believe Dream Friendship Horn Magic Rainbow Real Unicorn Wish



Z	F	W	D	R	Е	А	Μ	Ζ	K
В	R	Ι	U	D	Е	V	R	А	Н
U	I	S	Ν	Х	R	А	С	В	Н
X	Е	Н	I	Х	А	В	L	Е	Ζ
0	Ν	Ρ	С	Н	Т	K	Μ	L	Е
Y	D	Ζ	0	Н	Ν	В	V	I	В
Р	S	R	R	0	В	K	В	Е	F
к	Н	Н	Ν	R	0	V	Μ	V	Х
R	Ι	R	D	Ν	W	D	W	Е	J
L	Ρ	С	Н	Y	Μ	А	G	Ι	С








 A
 M
 A
 M
 A
 M
 A
 M
 A
 M
 A
 M
 A
 M
 A
 M
 A
 M
 A
 M
 A
 M
 A
 M
 A
 M
 A
 M
 A
 M
 A
 M
 A
 M
 A
 M
 A
 B
 A
 M
 A
 B
 A
 A
 B
 A
 A
 B
 A
 A
 B
 A
 B
 A
 B
 A
 B
 A
 B
 A
 B
 A
 B
 A
 B
 A
 B
 A
 B
 A
 B
 A
 B
 A
 B
 A
 B
 A
 B
 A
 B
 A
 B
 A
 B
 A
 B
 A
 B
 A
 B
 A
 B
 A
 B
 A
 B
 A
 B
 A
 B
 A
 B
 A
 B
 A
 B

#BelieveInUnicorns #NationalUnicornDay



Can you find all eight magical unicorns below?









#BelieveInUnicorns #NationalUnicornDay





FEED THE UNICORN!



This unicorn needs to eat flowers to grow up strong! Draw a beautiful garden so he has something to eat.





#BelieveInUnicorns #NationalUnicornDay

RHCB



RAINBOW MAGIC!




This unicorn's name is Rainbow—decorate her so she matches her name! Here are all the colors of the rainbow: red, orange, yellow, green, blue, indigo, purple. Don't miss a single one!







#BelieveInUnicorns #NationalUnicornDay



How to Draw the Teeny-Weeny Unicorn



Find the Way Back to the Castle!



Build a Growth Chart

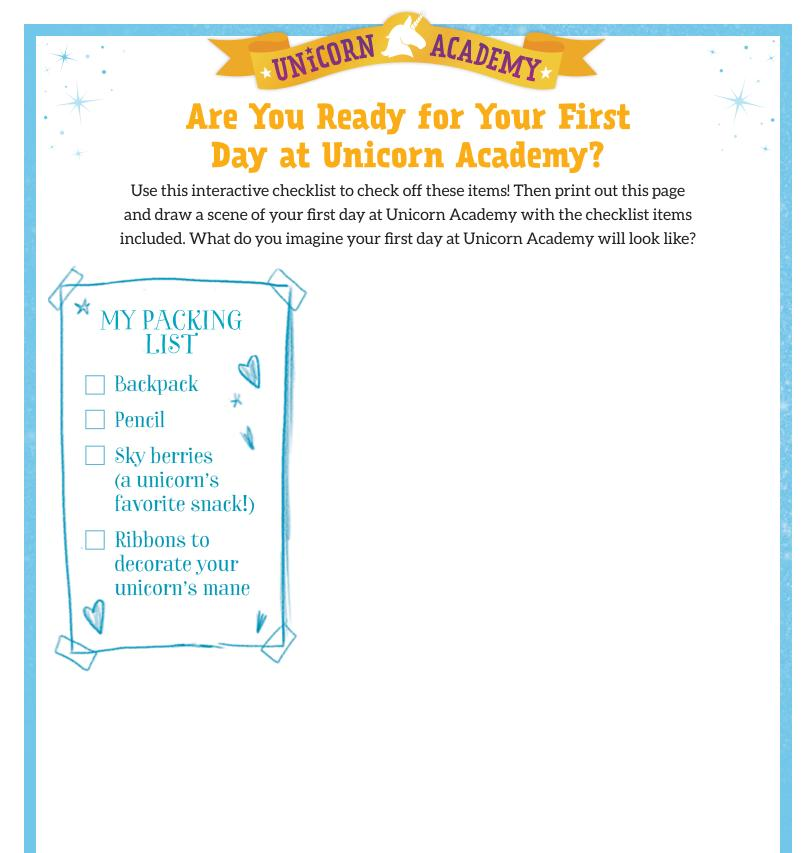
WHAT YOU'LL NEED:

- Contruction Paper
- Scissors
- Ruler
- Stickers/Decorations
- Markers/Crayons/Colored Pencils
- Tape

WHAT YOU'LL DO:

- Take 4 sheets of construction paper and cut each one in half long ways. To make this easier, fold the paper in half first and follow the crease to cut a straight line.
- Lay out your papers short end to short end and tape them together. Using your ruler, mark each inch. Your paper should be seven-feet-long!
- Decorate your new height measurer with stickers, and add reminders to yourself that you're just the right size!
- Cut out the characters below to include on your chart!
- Tape your growth chart to a wall or door frame.









Design a Unicorn

UNICORN ACADEMY

At Unicorn Academy, you're given a unicorn best friend of your very own! What do you imagine your unicorn would look like? Would they have a rainbow mane or pink hooves? It's up to you to decide!

Instructions

Step 1:

Paint your hand, thumb, and fingers any color you like! Press your painted hand upside down to a piece of construction paper. Let dry.

Step 2:

With a marker, draw hooves and a face on your unicorn. Don't forget to draw a unicorn horn! You can also draw a horn on a separate piece of paper, cut it out, and glue it to your unicorn.

Step 3:

You can use either colorful yarn or markers for this step. Take pieces of yarn and glue onto the unicorn to create the unicorn's mane and tail. If you do not have yarn, you can use markers to draw the mane and tail.

Step 4:

RHCBooks.com

Give your unicorn friend a name! Some name ideas are Rainbow, Sunshine, Glitter, and Sparkle!



What You Need

- Construction paper
- Paint
- Crayons, colored pencils, or markers
- Optional: yarn, glue, and scissors

Ask a

grown-up's

permission before using

scissors!



Which Magical Power Would **YOUR Unicorn Have?**

UNICORN ACADEMY

Some unicorns have speed magic while others have healing magic. What kind of magical power would your unicorn have? Take the quiz to find out!

As soon as I arrive at **Unicorn Academy**, I ...

A. Get to know everyone in my dorm

B. Make sure my dorm is as clean and sparkly as possible C. Unpack pictures of my family so I can look at them when I'm missing home D. Explore the grounds–I want to see everything! **E.** Challenge everyone to a race around the lake

My friends would describe me as . . .

A. Fun B. Animal obsessed C. Caring **D**. Daring

E. Competitive

RHCBooks.com

My favorite class at **Unicorn Academy is ...**

A. Geography and Culture of Unicorn Island **B.** Care of Unicorns C. Nature Studies **D**. I would rather be on an adventure! **E**. Cross-country

The best place to hang out at Unicorn Academy is . . .

A. The grounds—where there's so much to explore B. The stables—where I can groom my unicorn C. The garden—so I can look after all the plants **D**. The woods—where we can go on lots of long rides **E**. The library—so I can learn as much about my unicorn as possible

My favorite thing to do with my unicorn is ...

A. Gallop as fast as we can around Unicorn Island **B.** Braid their mane with sparkly ribbons C. Explore Unicorn Island and learn how to protect the environment together D. Go on adventures! E. Leap as high as we can over jumps

If you answered . . . Mostly As:

Your unicorn would have speed magic! They can gallop so fast it feels like flying.

Mostly Bs:

Your unicorn would have soothing magic! They can calm animals and people and help them become friends.

Mostly Cs:

Your unicorn would have healing magic! They can take away aches and pains.

Mostly Ds:

Your unicorn would have light magic! They can create light and rainbow bridges.

Mostly Es:

Your unicorn would have flying magic! They can soar high above the others.





Meet Your Classmates

+UNICORN ACADEMY

The semester has begun, and it is time to meet your classmates at Unicorn Academy! Match the girl and unicorn to their names and introduce yourself to your new friends.







1:

4:



2:



7:





9:

A. Sophia and Rainbow

B. Scarlett and Blaze

C. Ava and Star

D. Isabel and Cloud

E. Layla and Dancer

F. Olivia and Snowflake

G. Rosa and Crystal

H. Ariana and Whisper

I. Matilda and Pearl

Answers: 1: D, 2: G, 3: A, 4:B, 5: I, 6: E, 7: F, 8: H, 9:C

RHCB RHCBooks.com







Sparkle Lake Word Search

UNICORN ACADEMY

When Sparkle Lake turned a funny color, the students at Unicorn Academy used their detective skills to find out what went wrong. Can you use your skills to find the words hidden in this word search?

Hidden Words:	F	Y	I	С	I	н	М	Р	Ε	М	к	Q	U	N	н	Y	0	Р	G	Ε
Unicorn		G	Ε	Ι	В	G	Y	Q	Т	Ρ	J	Α	Y	Α	Ι	С	Ζ	Ρ	D	Т
Magic	Х	U	Ε	0	R	W	Х	J	Q	V	N	Q	Ε	Ζ	v	Ε	W	Α	Х	Ι
	Ν	D	S	Α	Μ	Ρ	Α	Μ	К	L	Μ	Q	D	В	v	J	К	Ρ	Х	S
Sparkle Lake	F	U	F	Т	D	Н	R	F	М	Α	М	Μ	В	S	Ρ	R	Т	Ε	Х	Ρ
Pearl	Т	W	U	U	С	V	Т	С	K	н	F	К	Ρ	Ν	Ε	Η	С	Α	F	Α
rcalt	Ε	W	Ν	F	S	G	Ε	D	Т	Ι	М	Х	Н	W	S	R	U	R	V	R
Snowflake	Q	Y	Ι	V	V	Q	Т	Ν	D	J	Q	Н	Ρ	R	Ι	Ρ	Η	L	D	К
Deinkeur	К	W	С	Q	G	R	В	В	Т	Α	К	Μ	Н	Ε	К	0	Α	W	Α	L
Rainbow	v	Q	Ο	Ι	Н	Ρ	v	Μ	Ι	U	D	Ι	Ζ	R	В	J	Ρ	Q	Y	Ε
Adventure	Α	Х	R	G	D	R	К	В	J	Y	R	S	Y	J	F	G	Ε	V	Ρ	L
	С	J	Ν	W	Ι	Α	Т	Y	J	0	С	Ε	F	R	Ι	Ε	Ν	D	G	Α
Academy	Α	Ν	Μ	F	Ρ	Ι	G	F	Ν	В	К	Μ	V	Х	D	Q	Х	К	Ι	К
Friend	D	С	L	Ι	N	Ν	U	G	Х	Ε	F	Т	F	Μ	Q	U	0	Ρ	н	Ε
	Ε	С	v	Т	Ν	В	S	J	Ρ	L	Х	S	Ν	0	W	F	L	Α	К	Ε
Cloud	Μ	Ε	L	U	Х	0	Ε	D	J	Ρ	Y	W	Α	Ι	S	R	Ι	R	Ν	V
	Y	С	Ζ	0	G	W	М	S	Η	Ε	С	С	0	Y	Ν	Q	J	J	S	Ζ
	G	G	М	S	U	Ι	D	С	Α	Ε	F	Ε	F	W	Η	D	Т	Α	Т	Ρ
	Ζ	D	Α	Ε	Т	D	Ζ	Y	В	W	N	Ζ	М	Α	G	Ι	С	V	0	S
	U	W	L	R	0	Т	С	Н	J	V	G	Ι	Y	W	Α	J	V	F	F	Ρ





Answer Key:

RHCBooks.com

Dazzle in a Unicorn Horn Party Hat

UNICORN ACADEMY

On your first day of school, it is important to dress for unicorn success! Create a unicorn horn party hat and show up to Unicorn Academy looking your best!

Instructions

Step 1:

Decorate a piece of construction paper! Do you want your unicorn horn to be glittery and sparkly? Do you want it to be pink, blue, or rainbow? Use your imagination and creativity to decorate the horn!

Step 2:

Roll the paper until the top forms a point. Make sure that the opening at the bottom will fit on your head! Use glue or tape to secure the paper together.

Step 3:

With a grown-up's help, punch holes into both sides of the cone. Thread an elastic cord or string through the holes. Tie knots at the end of the string to secure it.

Step 4:

Want to decorate even more? Add stickers, colorful tape, glitter, yarn, jewels, and anything else to make your unicorn horn unique to you! Once you're done decorating, you're ready to prance your way to the top of the class!

What You Need

- Construction paper
- Crayons, colored pencils, or markers
- String or elastic cord
- Scissors
- Glue or tape
- Optional: extra decorations

Ask a grown-up's permission before using scissors!







Unicorn Myth or Fact Trivia Game

UNICORN ACADEMY

Do you love Unicorn Academy #1: Sophia and Rainbow? Put your knowledge to the test with these true-or-false questions.

You can play by yourself or as a team! If you're playing with others, divide up into teams and have someone host the trivia night. The host can read the questions, and you can write down your answers. The host willlet you know the correct answers! Each correct answer is worth one point. The person with the most points wins!

Question 1: Myth or Fact: Sophia's shaggy gray pony's name is Clover.

Question 2: Myth or Fact: Sophia's first lesson in Care of Unicorns is how to gallop really fast.

Question 3:

Myth or Fact: A unicorn's favorite snack is sky berries.

Question 4:

Myth or Fact: Rainbow was the first unicorn to discover her magical power.

Question 5: Myth or Fact: The lake at Unicorn Academy is called Sun Lake.

Question 6:

Myth or Fact: Rainbow's magical power is the ability to create light.

Question 7:

Myth or Fact: Ms. Nettles is the head teacher at Unicorn Academy.

Question 8:

Myth or Fact: When the lake is tampered with, it turns neon orange.

Question 9:

Myth or Fact: Frogs live in the lake at Unicorn Academy.

Question 10:

Myth or Fact: Unicorn Academy is located on Unicorn Island.



Answers: 1: Fact, 2. Myth, Sophia's first lesson was how to braid a unicorn's mane and tail. 3. Fact 4. Myth, Cherry was the first unicorn to discover her magical power. 5. Myth, the lake is called Sparkle Lake. 6. Fact, 7. Myth, Ms. Primrose is the head teacher. 8. Myth, the lake turns mustardy orange. 9. Fact, 10. Fact



